



## Jointly produced by:

WFP-World Food Programme, Nepal **MoAD-** Department of Agriculture, Agribusiness Promotion and Marketing Development Directorate (ABPMDD)

FNCCI/AEC-Federation of Nepalese Chamber of Commerce and Industries/Agro Enterprise Centre **CIPF-**Consumer's Interest Protection Forum







### **HIGHLIGHTS**

- Retail prices of most commodities monitored in various markets across the country showed a marginal increase over the past one month.
- The national inflation rate released by Nepal Rastra Bank in April 2013 increased by 9.5 percent, while the price index of cereal grains sub-group increased sharply by 13.5 percent compared to 3.0 percent decline over the same period last year.
- Supply situation across the country is so far normal due to smooth operation of transport services.

## **NATIONAL MARKET DEVELOPMENT**

### **Price**

Retail prices of most food commodities regularly monitored by MoAD and WFP in various markets across the country showed a marginal increase over the past one month. The national average prices of cereals such as coarse rice and wheat flour increased by 1.8 and 4.6 percent respectively. Likewise, prices of black gram and broken lentil climbed up by 1.9 and 2.2 percent respectively, while prices of soybean oil and red potato marginally declined by 0.5 and 2.8 percent respectively. This stability is mainly due to smooth functioning of markets across the country. Prices of most commodities as compared to January 2013 showed an upward trend with an exception of red potato, however prices of most monitored commodities increased sharply as compared to the same period last year.

Prices in the regional markets showed a mixed trend. For example, price of coarse rice showed an upward trend in Terai markets, while it remained same in the hill and mountain markets with road access and in the major consumer markets over the past one month. Likewise, price of wheat flour showed mixed trend. However, price of broken lentil showed an upward trend all regional markets over the past one month.

Wholesale prices regularly monitored by FNCCI/AEC in the five large markets (Birtamode, Kathmandu, Butwal, Surkhet and Dhangadhi) were relatively stable over the past one wholesale prices in the Kalimati Fruits and Vegetables Market showed a high seasonal fluctuation. Prices of vegetables such as bitter gourd, brinjal, French bean, pumpkin and okra have begun to fall down as the harvesting season is approaching. However, prices of cabbage, cauliflower and carrot have started to increase as the season of these vegetables is nearing to the end.

The year-on-year inflation released by Nepal Rastra Bank in April 2013 showed a 9.5 percent increase as compared to 7.5 percent over the same period last year. The index of food and beverage group climbed up by 10.3 percent as compared to a marginal increase of 4.6 percent over the same period last year, while that of cereal grains sub-group sharply increased by 13.5 percent compared to a decline of 3.0 percent over the same period last year. The sharp increase in the price index of cereal grains sub-group raises the concern about food security of poor people. The price index of transport moderately increased by 7.6 percent as compared to 17.8 percent increase over the same period last year.

# **Supply**

Supply situation is so far normal across the country due to smooth operation of transport services. This has improved the supply of essential commodities in the hill and mountain markets.

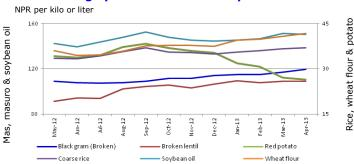
### **Outlook**

Price of coarse rice is likely to remain high, while prices of wheat flour will likely decline due to harvest period. Likewise, prices of lean season commodities are likely to increase until the next harvest period.

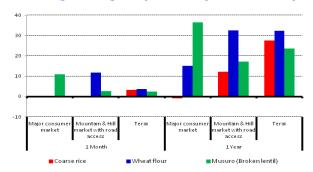
Preliminary estimates of winter crops such as wheat and barley show an increase of 2.0 and 6.0 percent as compared to last year respectively. This will likely increase food availability in the country, thereby improving food security situation mainly in the Far and Mid Western Hill and Mountains. Early outlook of spring maize and paddy rice is so far normal due to timely rainfall across the country.

Largest Changes in commodities prices							
Commodity	Price % dity Rs/kg change Observation or liter 1 month		Observation				
Carrot, garlic, ginger and cauliflower	various	>10.0	Decline in supply due to low production and beginning to lean season.				
Brinjal, pumpkin, bitter gourd, French bean and okra.	various	>-17.0	Increase in supply due to approaching to harvest season.				

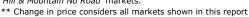
## Average price over 12 month period\*



# Percentage change in prices\*\* (1 month & 1 year)



- † Prices relate to the Nepali month of Chaitra 2069.
- \* Prices are from markets listed on the back of this report, not including 'Hill & Mountain No Road' markets.





Market	Commodity	rent price (NRS	Chan	ge in price (	70)	Average month change over				
		per Kg/Lt.)	1 m	3 m	1 yr		1m 3m	1yr		
Majo	r consumer i									
	Coarse rice	36.0	0.0	0.0	2.9	•	<b>•</b>	<b>•</b>	_	
	Wheat flour	36.0	0.0	5.9	2.9	•	•	•		
		142.0	0.0	4.4	7.5					
⊇	Soybean oil	143.0	0.0	4.4	7.5			•		
Janc	Chicken	300.0	-3.2	33.3	25.0		<u> </u>			
Kathmandu	Mustard oil	167.0	0.0	-3.5	23.7			<b>A</b>		
Ž.	Mas (black gram)	113.0	0.0	0.0	7.6					
	-	103.0	0.0	3.0	24.1					
	Musuro	103.0	0.0	3.0	24.1			•		
	Potato	27.0	0.0	-20.6	22.7	•	•	<b>A</b>		
	Coarse rice	42.0	0.0	0.0	-4.5	<b>•</b>	<b>•</b>	<b>•</b>		
	Wheat flour	42.0	0.0	20.0	27.3	•	<b>A</b>	<b>A</b>		
		150.0	0.0	2.4	12.6					
ā	Soybean oil	150.0 350.0	0.0 16.7	3.4 29.6	13.6 12.9	•				
Pokhara	Chicken Mustard oil	180.0	0.0	0.0	16.1					
ď	Mustard oil Mas (black	100.0	0.0	0.0	10.1					
	gram)	128.0	6.7	6.7	21.9	<b>A</b>	<b>•</b>	<b>A</b>		
	Musuro	128.0	21.9	21.9	48.8	<b>A</b>	<b>A</b>	<b>A</b>		
	Potato	32.0	6.7	-8.6	34.5	<u> </u>		<u> </u>		
Regi	onal Terai ma		16.7	16.7	25.0	_		•	-	
	Coarse rice Wheat flour	35.0 35.0	-5.4	-2.8	25.0 22.1	•	•	<b>A</b>		
	wileat iloui	33.0	-5.4	-2.0	22.1	•				
agar	Soybean oil	130.0	-3.7	-3.7	-7.1		•			
Biratnagar	Chicken	280.0	0.0	2.6	12.0	•	•	<b>•</b>		
ΞË	Mustard oil	200.0	11.1	11.1	37.9	<b>A</b>	<b>A</b>	<b>A</b>		
	Mas (black		40.0							
	gram)	110.0	10.0	22.2	26.9	<u> </u>	<b>A</b>	<u> </u>		
	Musuro	100.0 18.0	11.1 -40.0	-9.1 -40.0	36.4 28.6	<b>A</b>		•		
	Potato  Coarse rice	36.0	-2.7	5.9	12.5				_	
	Wheat flour	38.0	5.6	8.6	11.8	•				
						_	•	-		
	Soybean oil	162.0	-1.8	6.6	17.4			<u> </u>		
į	Chicken	300.0	0.0	25.0	25.0		<b>A</b>	•		
Birgunj	Mustard oil	180.0	-5.3	0.0	16.1	•	•	<b>A</b>		
	Mas (black gram)	103.0	0.0	3.0	4.0	•	•	<b>•</b>		
	Musuro	103.0	3.0	-6.4	37.3		•	<b>A</b>		
						_	_	-		
	Potato	14.0	-12.5	-36.4	-30.0	<u> </u>	•	<u> </u>	_	
	Coarse rice	36.0	2.9	12.5	28.6		<b>A</b>	<b>A</b>		
	Wheat flour	38.0	18.8	18.8	18.8	<b>A</b>	<b>A</b>	<b>A</b>		
īmj	Soybean oil	140.0	0.0	0.0	5.0		<b>•</b>			
Nepalgunj	Chicken	271.0	-3.2	-3.2	-3.2		•			
	Mustard oil	210.0	5.0	5.0	24.8	•	<b>•</b>	<b>A</b>		
	Mas (black gram)	130.0	0.0	-7.1	73.3			<b>A</b>		
	• ,	103.0	3.0	14.4	37.3		<b>A</b>	_		
	Musuro						•	-		
	Potato  Coarse rice	16.0 40.0	-20.0 0.0	-46.7 14.3	-20.0 60.0	<u> </u>	<u> </u>	<u> </u>	-	
	Wheat flour	33.0	0.0	1.2	50.0		_	<u> </u>		
·=								_		
Dhangadhi	Soybean oil Chicken	135.0 300.0	3.8 0.0	0.0 5.6	50.0 36.4			<b>A</b>		
	Mustard oil	167.0	0.0	-5.1	11.3			•		
	Mas (black					•	-	•		
	gram)	140.0	2.9	4.5	33.3			<b>A</b>		
	Musuro Potato	105.0	-4.5	-4.5	1.0		•			
		20.0	33.3	-20.0	53.8	A	_			

$\blacktriangle$	Price in	ncrease	above	normal	price	fluctuation

<sup>►</sup>Normal price fluctuation

Market	Commodity	Current price (NRS	Cha	nge in price (	%)*	Average monthly change over		
	Commodity	per Kg/ Lt.)	1 m	3 m	1 yr	1m	3m	1yr
Ø	Coarse rice	28.0	0.0	12.0	12.0	<b>•</b>	<b>A</b>	<b>•</b>
	Wheat flour	35.0	0.0	0.0	59.1	•	<b>•</b>	<b>A</b>
	Soybean oil	140.0	0.0	0.0	55.6	<b>•</b>	<b>•</b>	_
ahav	Chicken	280.0	7.7	7.7	27.3	<b>A</b>	•	
Bhairahawa	Mustard oil	170.0	0.0	0.0	13.3	•	•	•
<u>m</u>	Mas (black							
	gram)	125.0	0.0	0.0	19.0			
	Musuro	110.0	0.0	0.0	5.8			
Hill a	Potato and mountain n	20.0	0.0	-9.1	42.9			_
11111 6	Coarse rice	33.0	0.0	0.0	22.2	<b></b>	<b></b>	
	Wheat flour	42.0	40.0	20.0	13.5	•	<b>A</b>	-
ıţa	Soybean oil	150.0	0.0	0.0	3.4	<b>•</b>	<b>•</b>	•
Dhankuta	Chicken	280.0	7.7	7.7	0.0	<b>A</b>		•
Ğ	Mas (black gram)	120.0	0.0	0.0	0.0	<b>•</b>	<b>•</b>	•
	Musuro	115.0	0.0	0.0	43.8	•	<b>•</b>	_
	Potato	30.0	0.0	-40.0	0.0	•	•	•
	Coarse rice	35.0	0.0	-12.5	6.1	•	÷	
							Ċ	
ba	Wheat flour	45.0	0.0	-18.2	28.6		<b>*</b>	
Rolpa	Soybean oil	175.0	-2.8	25.0	25.0		_	
	Chicken Mas (black	290.0	-3.3	7.4	7.4			
	gram)	125.0	4.2	25.0	4.2	•	<b>A</b>	•
	Musuro	120.0	9.1	9.1	26.3	<b>A</b>	<b>•</b>	_
	Potato	30.0	20.0	20.0	20.0	<b>A</b>	<b>A</b>	<b>A</b>
	Coarse rice	35.0	0.0	0.0	0.0	•	•	•
a	Wheat flour	50.0	0.0	38.9	42.9	•	<b>A</b>	•
bag	Chicken	320.0	6.7	6.7	14.3	<b>A</b>	_	_
Sanfebagar	Mustard oil	180.0	0.0	0.0	12.5	_		
S	Mas (black							
	gram)	120.0	0.0	0.0	0.0			
	Musuro	115.0	4.5	4.5	-4.2			
	Potato	50.0	0.0	0.0	66.7		<u> </u>	_
	Coarse rice	50.0	0.0	0.0	11.1			•
σ.	Wheat flour	70.0	0.0	0.0	16.7			<b>A</b>
Jumla	Soybean oil	180.0	0.0	0.0	5.9			<b>&gt;</b>
7	Chicken	380.0	0.0	0.0	18.8			<b>_</b>
	Mas (black gram)	100.0	0.0	0.0	0.0	•	•	•
	Musuro	100.0	0.0	0.0	0.0	•	•	_
	Potato  Coarse rice	30.0 35.0	0.0	0.0	-25.0 20.7			<b>▼</b>
	Wheat flour					<u> </u>	_	
Bajura		50.0	19.0	25.0	61.3	_	•	
Bajı	Beans Mas (black	120.0	0.0	0.0	20.0			<b>A</b>
	gram)	120.0	0.0	0.0	20.0	•	•	<b>A</b>
	Musuro	120.0	0.0	0.0	20.0			<b>A</b>
	Potato - red	30.0	0.0	0.0	0.0	<u> </u>	<u> </u>	_
Mou	ntain markets v		d access					
	Coarse rice*	42.0	5.0	5.0	5.0	<u> </u>		•
	Wheat flour	160.0	-30.4	6.7	-33.3 7.1	<b>V</b>		
Humla	Soybean oil Beans	300.0 130.0	0.0 8.3	0.0	7.1 30.0	<u> </u>	_	<u> </u>
로	Mas (black		0.0		00.0	_		_
	gram) Musuro	0.0 0.0	-	-	-	-	-	-
	Musuro Potato	60.0	20.0	20.0	100.0	<u> </u>		_
	Coarse rice	120.0	0.0	20.0	33.3	•	<u> </u>	<u> </u>
	Wheat flour	120.0	0.0	-7.7	-7.7	•	•	•
ba	Soybean oil	230.0	0.0	-4.2	15.0	•	•	•
Dolpa	Beans	160.0	0.0	-27.3	-20.0	•	•	•
	Mas (black	23U U	0.0	ΛF	15.0			
	gram) Musuro	230.0 250.0	0.0 0.0	4.5 13.6	15.0 25.0		_	•
	IVIUSUIU	200.0	0.0	10.0	20.0	-	_	-

Market Watch is produced by WFP Nepal as part of the Nepal Food Security Monitoring System (NeKSAP) in collaboration with the Agri-business Promotion and Marketing Development Directorate, Federation of Nepalese Chambers of Commerce and Industries (FNCCI) and Consumer's Interest Protection Forum. All information product produced by the NeKSAP are available on http://www.sites.google.com/site/nefoodsec. For more information please contact the ox 107, Tel 5260607 ext 2420-5 and 2441.



Potato

35.0

16 7

<sup>▼</sup> Price decrease below normal price fluctuation

Price fluctuation is considered normal if the price change is within 5% for 1 month, or within 10% for 3 months or within 15% for one year.

\* This is the price of NFC subsidized rice, as there is virtually no other stock.